# Contours Plus ONE Blood Glucose Monitoring System

# How to download and install the CONTOUR™DIABETES app







Open App Store.





Open App Store.



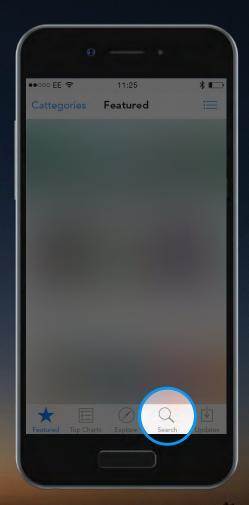


Search for the **CONTOUR DIABETES app.** 





Search for the **CONTOUR DIABETES app.** 





Enter 'Contour Diabetes' in the search bar.





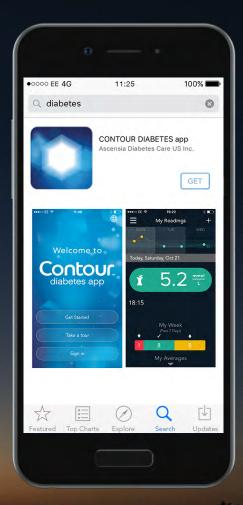
Press 'Search'





Select 'Get' and then 'Install' to download the **CONTOUR DIABETES app.** 

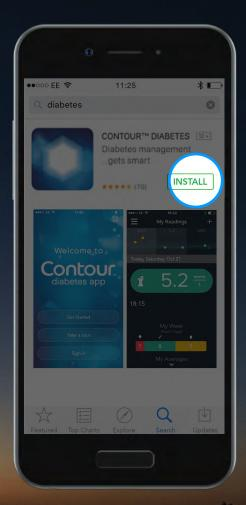
Enter your password when prompted.





Select 'Get' and then 'Install' to download the **CONTOUR DIABETES app.** 

Enter your password when prompted.





### 4. Installing the App

The **CONTOUR DIABETES app** will begin to install





### 5. Installing the App

The **CONTOUR DIABETES app** has now installed.

You are now ready to set up the **CONTOUR DIABETES app.** 





### 5. Installing the App

The **CONTOUR DIABETES app** has now installed.

You are now ready to set up the **CONTOUR DIABETES app.** 





Talk to your Healthcare Professional and refer to the product user guide if you have questions about the CONTOUR®PLUS ONE smart meter and the CONTOUR™DIABETES app.
For more information, and to find out whether the CONTOUR®PLUS ONE meter is available in your country, visit www.contourplusone.hk



Always consult with your healthcare provider prior to making changes to treatment, diet or exercise.

### Get the app





Apple and the Apple logo are trademarks of Apple Inc., registered in the US and other countries. App Store is a service mark of Apple Inc. The Bluetooth word mark and logos are registered trademarks owned by Bluetooth SIG, Inc., and any use of such marks herein is under license. Google play and the Google Play logo are trademarks of Google Inc.

Ascensia, the Ascensia Diabetes Care logo and Contour are trademarks and/or registered trademarks of Ascensia Diabetes Care Holdings AG.





